

| PROJECT: | MODEL: | QUANTITY: | ITEM NO: |
|----------|--------|-----------|----------|
|          |        |           |          |

# PROOFER & HEATED HOLDING CABINETS

## Insulated - Various Size Trays, Pans and Gastro-Norm

### **PROOFER "PHU" SERIES**

### Two cabinets in one! Dual-purpose cabinets proof and heat - eliminating costly duplication of equipment.

- Easy to use upfront and recessed control panel has separate, easy to read and set, air moisture and air temperature controls
- Standard recessed antimicrobial door handle detains illness causing pathogens
- Built-in humidity system balances moisture and air with controlled heat and humidity capabilities allows for greater control of holding food environment for longer holding periods
- Removable humidity pan: 12" x 20" pan provides large water reservoir - removable, easy to clean and replaceable
- 5 Unique design holds 12" x 20" pans, 18" x 26" sheet trays or GN containers on fully adjustable tray slides. Slides are removable for thorough interior cleaning
- Constructed of stainless steel, with welded base frame for added strength and durability - fully insulated cabinet and door provide energy efficient heating and longer holding times
- Field reversible door flexible installation options for kitchen layout
- Energy Star Approved save money and protect the environment with the energy star approved PHU-12
- Available for immediate shipment -FWE's popular PHU-12 is available to ship

(Quick Ship terms and conditions apply)

\*Two year limited warranty









Antimicrobial Door Handle



**Humidity Pan** 



PHU-4







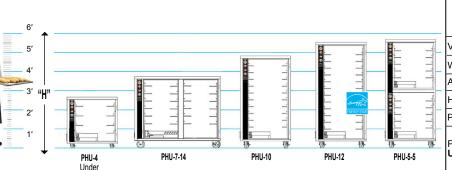




## 4H|1(H:11(1)

### PROOFER/HEATED HOLDING **CABINETS**

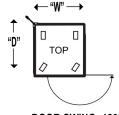
**ELECTRICAL DATA - SINGLE PHASE** 



|                       | PH     | HU-4<br>IU-10<br>IU-12 | OPTIONAL<br>Heating<br>Element | PHU    | -7-14   | PHU-5-5<br>Split Cavity |         |  |  |  |  |  |
|-----------------------|--------|------------------------|--------------------------------|--------|---------|-------------------------|---------|--|--|--|--|--|
|                       | FI     | 10-12                  | 1750w                          |        |         |                         |         |  |  |  |  |  |
| VOLTS                 | 120    | 220-240                | 120                            | 120    | 220-240 | 120                     | 220-240 |  |  |  |  |  |
| WATTS                 | 1650   | 2133                   | 2150                           | 1900   | 2230    | 2300                    | 3075    |  |  |  |  |  |
| AMPS                  | 13.8   | 8.9                    | 18                             | 15.8   | 9.3     | 19.2                    | 12.8    |  |  |  |  |  |
| HERTZ                 | 50/60  | 50/60                  | 50/60                          | 50/60  | 50/60   | 50/60                   | 50/60   |  |  |  |  |  |
| PHASE                 | Single | Single                 | Single                         | Single | Single  | Single                  | Single  |  |  |  |  |  |
| PLUG<br><b>USA</b>    | 5-15P* | 6-15P                  | 5-20P*                         | 5-20P  | 6-15P   | 5-20P*                  | 6-15P*  |  |  |  |  |  |
| PLUG<br><b>CANADA</b> | 5-20P  | 6-15P                  | 5-30P                          | 5-30P  | 6-15P   | 5-30P                   | 6-20P   |  |  |  |  |  |

\*Dedicated circuit.

|                       | CAPACITIES OF TRAYS/PANS: 4.5" (114 mm) Spacings are Standard A OVERALL EXTERIOR CLASS 100 |                                |    |          |         |         |         |         |        |  |              |         |          | 100     |         |         |         |        |  |                 |                  |                    |                |              |
|-----------------------|--|--------------------------------|----|----------|---------|---------|---------|---------|--------|--|--------------|---------|----------|---------|---------|---------|---------|--------|--|-----------------|------------------|--------------------|----------------|--------------|
|                       | MODEL STAND  |                                |    |          |         |         |         |         |        | OPTIONAL CAPACITY<br>@ 3" Spacings (76 mm) |              |         |          |         |         |         |         |        | DIMENSIONS IN. (mm)<br>(Height Includes Casters) |                 |                  |                    |                | SHIP         |
|                       | NUMBER   | TRAY/PAN<br>SLIDES<br>PROVIDED | 56 | Baguette | 12 x 20 | 14 x 18 | 12 x 18 | 20 x 22 | GN 2/1 | TRAY/PAN<br>SLIDES<br>REQUIRED             | (Additional) | 18 x 26 | Baguette | 12 x 20 | 14 x 18 | 18 x 13 | 20 x 22 | GN 2/1 | HIGH<br>"H"                                      | DEEP<br>"D"     | WIDE<br>"W"      | NO.<br>OF<br>DOORS | CASTER<br>SIZE | WT.          |
| <b>&lt; 34</b> "      | PHU-4<br>Under Counter   | <b>4</b> pr                    | 4  | 4        | 8       | 8       | 8       | 4       | 4      | 6 pr (2                                    | pr)          | 6       | 6        | 12      | 12      | 12      | 6       | 6      | 31.25"<br>(845)                                  | 31.25"<br>(794) | 29.75"<br>(756)  | 1                  | 3.5″*          | 235<br>(107) |
|                       | PHU-7-14   | <b>14</b> pr                   | 14 | 14       | 28      | 28      | 28      | 14      | 14     | 20 pr (6                                   | pr)          | 20      | 20       | 40      | 40      | 40      | 20      | 20     | 47"<br>(1194)                                    | 31.25"<br>(794) | 54.75"<br>(1391) | 2                  | 5"             | 420<br>(191) |
|                       | PHU-10   | <b>10</b> pr                   | 10 | 10       | 20      | 20      | 20      | 10      | 10     | 15 pr (5                                   | pr)          | 15      | 15       | 30      | 30      | 30      | 15      | 15     | 60.25"<br>(1530)                                 | 31.25"<br>(794) | 29.75"<br>(756)  | 1                  | 5"             | 285<br>(129) |
| QUICK<br>SHIP<br>ITEM | PHU-12   | <b>12</b> pr                   | 12 | 12       | 24      | 24      | 24      | 12      | 12     | 17 pr (5                                   | pr)          | 17      | 17       | 34      | 34      | 34      | 17      | 17     | 69.25'<br>(1734)                                 | 31.25"<br>(794) | 29.75"<br>(756)  | 1                  | 5"             | 375<br>(170) |
|                       | PHU-12P  | <b>12</b> pr                   | 12 | 12       | 24      | 24      | 24      | 12      | 12     | 17 pr (5                                   | pr)          | 17      | 17       | 34      | 34      | 34      | 17      | 17     | 69.25'<br>(1759)                                 | 32.75"<br>(832) | 29.75"<br>(756)  | 2                  | 5″             | 420<br>(191) |
|                       | PHU-5-5<br>Split Cavity  | <b>10</b> pr (5 ea)            | 10 | 10       | 20      | 20      | 20      | 10      | 10     | 14 pr (4                                   | pr)          | 14      | 14       | 28      | 28      | 28      | 14      | 14     | 69.25"<br>(1759)                                 | 31.25'<br>(794) | 29.75"<br>(756)  | 2                  | 5"             | 385<br>(175) |



DOOR SWING: 180°

[A] Universal tray slides accommodate (1) 18" x 26", (2) 12" x 20", (2) 14" x 18", (2) 18" x 13", (1) 20" x 22", (2) 10" x 20", (2) GN 1/1 and (1) GN 2/1. Universal tray slides are adjustable. Number of tray slides are listed above. Standard spacings are 4.5" (114 mm). Uprights punched on 1.5" (38 mm) centers.

Models are available with the Pass-thru Door [add "P"], See-thru Lexan Door [add "L"] and Dutch Doors [add "D"] optional accessories. Note: Dutch

Doors are 2 half size doors only on full-size models.

PHU-5-5 Split Cavity Capacity: provides 2 compartments, each with separate controls; 5 pair of tray slides are provided in each compartment. \*PHU-4 is standard with all swivel casters.

Counter

CONSTRUCTION. Heliarc welded, single unit construction of stainless steel; 20-gauge polished exterior, 22-gauge stainless steel interior with easy-to-clean coved corners. Welded tubular base frame shall be 1" square, heavy gauge stainless steel tubing, with 10-gauge stainless steel reinforcing plates at corners and fittings.

INSULATION. "Ultra-Guard" UG-26 high density fiberglass insulation throughout; top, back, bottom, sides and door(s).

HANDLES. Form grip flush-in-wall hand grips recess mounted on each side of unit.

DOORS AND LATCHES. Flush mounted, field reversible, stainless steel insulated doors. High temperature gasket sealed; gasket shall be cabinet mounted. Each door shall have two (2) heavy duty edgemount die cast hinges and an antimicrobial door handle. The hinge mountings are reinforced with stainless steel backing plates. Model PHU-7-14 is not availble with field reversible doors

CASTERS. Maintenance free polyurethane tire casters in a configuration of two (2) rigid and two (2) swivel with brake. PHU-4 model shall be standard with a caster configuration of four (4) swivel with brake. Casters shall have a reinforced yoke mounted to 10-gauge caster plate. The caster mounting plate shall be secured to a 10-gauge stainless steel reinforcing stress plate via welded in place stainless steel studs. The reinforcing stress plates shall be welded to the heavy gauge tubular frame of the unit.

TRAY SLIDES. Welded rod-style tray slides are stainless steel for greater durability and sanitation. Fully adjustable / removable and designed to give secure bottom tray support. Universal tray slides accommodate (1) 18" x 26", (2) 12" x 20", (2) 14" x 18", (2) 18" x 13", (1) 20" x 22", (2) 10" x 20", (2) GN 1/1 and (1) GN 2/1. Removable stainless steel uprights shall be punched on 1.5" (38 mm) spacings for easy tray adjustment, and shall easily lift off heavy-duty stainless steel brackets without the use of tools for cleaning

PROOFING SYSTEM/CONTROLS. Built in humidified holding system shall include two (2) separate long life Incoloy nickel-chromium alloy heating elements per cavity; separate, adjustable controls shall be provided for each function. One to control the interior air temperature, and one to control the interior air moisture. An oversized and baffled, stainless steel water reservoir shall be removable for ease of cleaning/sanitation. System shall have a Hi-Temp, self-lubricated, impedance protected fan-cooled blower motor for moist air distribution. Controls shall be up-front, recessed and shall include a full range thermostat adjustable to actual temperature. Thermostat shall include temperature scale marked in ten degree increments (F/C) from 90° to 190°F (32° to 88°C). An operational range thermometer, adjustable moisture control (Low to High) with "P" to indicate "Proof" position, 20 amp ON/OFF power switch, humidity cycle light, and thermostat cycling light shall also be included

**ELECTRICAL CHARACTERISTICS.** 3 wire grounded tri-directional power cord and plug, rear mounted for safety. See electrical data chart above for amperage and receptacle configuration. See electrical chart for models that require a dedicated circuit.

INSTALLATION. Unit should not be installed in an area where adverse environmental conditions are present.

FWE products may be covered under one or more of the following U.S. patents: 288,299;238,300;3,952,609;4,192,991. All rights reserved All specifications

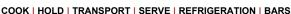
subject to change without notice Errors subject to correction © 16 Food Warming Equipment Company, Inc. R.16.01

#### Optional Accessories ELECTRICAL

- Electronic controls
- 220 volt, 50/60 Hz single phase Н
- Timer

- Element upgrade
- **DOORS** Dutch doors
- See-thru Lexan door
- Key locking door latch
- Paddle latch
- Left hand door hinging
  - Glass doors **SPACINGS**

- Extra stainless steel tray slides
- "Ultra-Universal" transport slides
- Fixed rack
- **CASTERS** All swivel or larger casters **EXTRAS** 
  - Top corner bumpers (set of 4)
- Security packages
- Full extension bumper П Heavy-duty push/pull handles







800.222.4393 | 815.459.7500 | Fax: 815.459.7989 www.FWE.com | sales@fwe.com













