Modular Cooking Range Line 900XP 4-Burner Gas Boiling Top, 10 kW

ITEM #	
MODEL #	
NAME #	
SIS #	
AIA #	
AIA #	_



Modular Cooking Range Line
900XP 4-Burner Gas Boiling Top, 10 kW
391003 (E9GCGH4C0M)
4-burner (10 kW each) gas boiling top

Short Form Specification

Item No.

To be installed on open base installations, bridging supports or cantilever systems. High efficiency flower flame burners with continuous power regulation and optimized combustion. Flame failure device as standard on burners to protect against accidental extinguishing. Exterior panels of unit in stainless steel with Scotch Brite finish. Pan supports in heavy duty cast iron. Extra strength work top in heavy duty 2 mm stainless steel. Rightangled side edges to allow flush-fitting junction between units.

Main Features

- Unit to be mounted on open base cupboards, bridging supports or cantilever systems.
- The four 10 kW high efficiency burners are available in two different sizes to suit high performing cooking requirements of the most demanding customers:
 - demanding customers:
 -60 mm burners with continuous power regulation from 1,5 to 6 kW
- -100 mm burners with continuous power regulation from 2.2 kW to 10 kW
- Gas appliance supplied for use with natural or LPG gas, conversion jets supplied as standard.
- Large sized pan support in cast iron (stainless steel as option) with long center fins to allow the use of the largest down to the smallest pans.
- Burners with optimized combustion.
- Flame failure device on each burner protects against gas leakage when accidental extinguishing of the flame occurs.
- Protected pilot light.
- The special design of the control knob system guarantees against water infiltration.
- IPX5 water protection.

Construction

- Unit is 930 mm deep to give a larger working surface area.
- All exterior panels in Stainless Steel with Scotch Brite finishing.
- AISI 304 stainless steel worktop, 2mm thick.
- Model has right-angled side edges to allow flush fitting joints between units, eliminating gaps and possible dirt traps.

PNC

Optional Accessories

Junction sealing kit

	206086 ∟
 Draught diverter, 150 mm 	PNC
diameter	206132 🗖
• Matching ring for flue condens	er, PNC
150 mm diameter	206133 🗖
• Kit 4 wheels - 2 swivelling with	PNC
brake - it is mandatory to insta	II 206135 🗖
base support and wheels	
 Support for bridge type 	PNC
installation, 800mm	206137 🗖
 Support for bridge type 	PNC
installation, 1000mm	206138 🗖
 Support for bridge type 	PNC
installation, 1200mm	206139 🗖
 Support for bridge type 	PNC
installation, 1400mm	206140 🗖

APPROVAL:



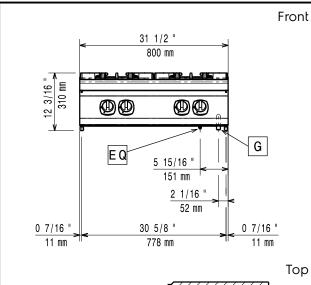
Modular Cooking Range Line 900XP 4-Burner Gas Boiling Top, 10 kW

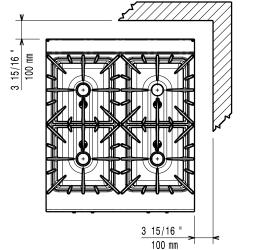
• Support for bridge type installation, 1600mm	PNC	206141
 Single burner radiant plate for pan support 	PNC	206170
 Flue condenser for 1 module, 150 mm diameter 	PNC	206246
 Water column with swivel arm (water column extension not included) 	PNC	206289
• Water column extension for 900 line	PNC	206290
 Stainless steel double grid for 2 burners 	PNC	206298
Chimney upstand, 800mm	PNC	206304
• Wok pan support for open burners (700/900)	PNC	206363
Base support for feet or wheels - 800mm (700/900)	PNC	206367
• Kit town gas nozzles (G150) for 900 gas boiling top	PNC	206384
Side handrail-right/left hand (900XP)	PNC	216044
• Frontal handrail, 800mm	PNC	216047
• Frontal handrail, 1200mm	PNC	216049
• Frontal handrail, 1600mm	PNC	216050
 Large handrail - portioning shelf, 400mm 	PNC	216185
 Large handrail - portioning shelf, 800mm 	PNC	216186
 2 side covering panels for top appliances 	PNC	216278
Pressure regulator for gas units	PNC	927225

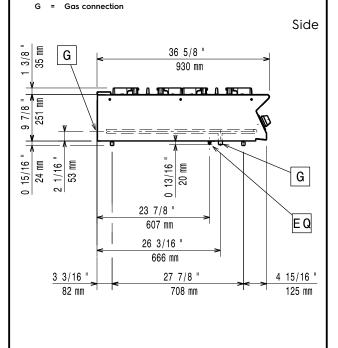




Modular Cooking Range Line 900XP 4-Burner Gas Boiling Top, 10







Gas

Gas Power:

391003 (E9GCGH4C0M) 136360 Btu/hr (40 kW) LPG;Natural Gas Gas Type Option:

1/2" Gas Inlet:

7" w.c. (17.4 mbar) Natural gas - Pressure: LPG Gas Pressure: 11" w.c. (27.7 mbar)

Key Information:

Front Burners Power: 10 - 10 kW **Back Burners Power:** 10 - 10 kW

Back Burners Dimension -

Ø 100 Ø 100

Front Burners Dimension -

Ø 100 Ø 100 $\mathbf{m}\mathbf{m}$ 79 kg Net weight:

Shipping weight: 55 kg Shipping height: 540 mm Shipping width: 1020 mm Shipping depth: 860 mm 0.47 m³ Shipping volume:

If appliance is set up or next to or against temperature sensitive furniture or similar, a safety gap of approximately 150 mm should be maintained or some form of heat

insulation fitted.



Modular Cooking Range Line 900XP 4-Burner Gas Boiling Top, 10 kW